

# **Solution benefits**

- Enable low- and high-frequency electromagnetics simulation in a multidiscipline integrated environment
- Manage and simulate multiscale models of the highest complexity in a reasonable amount of time
- Use advanced algorithms to enhance readily available material data for high-fidelity simulations
- Use integrated EM-thermal solvers to predict permanent magnets' demagnetization and hot spots for increased robustness

Simcenter™ 3D software for electromagnetics (EM) offers an integrated, low-frequency solver with Simcenter MAGNET™ software and a variety of high-frequency solvers for wave propagation challenges. The comprehensive set of capabilities provides insight into diverse design challenges: performance of electromechanical components and energy conversion, antenna design and siting (small to large scale), electromagnetic compatibility (EMC) and electromagnetic interference (EMI).

# Analyze large scale, system-level problems efficiently

Siemens Digital Industries Software's Simcenter 3D for electromagnetics integrates capabilities that can generate, manage and simulate multiscale models of the highest complexity in a reasonable amount of time and with minimal computational resources. There are efficient and effective methods tuned for each frequency/ time range, application field and scale of device.

# Simcenter 3D for electromagnetics simulation

# Dedicated and robust electromagnetic solvers

Simcenter 3D for electromagnetics is designed for robustness and computational efficiency. A range of dedicated solvers (time and frequency based; linear and nonlinear, finite and boundary element based) with novel boundary conditions and smart mesh refinements offers a transformative computer-aided engineering (CAE) process, with simulations ranging from a fast, initial analysis to inherent realism for final verification.

# Further refinement with integrated thermal simulations

Reliable and accurate results can only be obtained when models incorporate the right level of sophistication. Coupling high fidelity electromagnetic and thermal solvers facilitates realistic predictions of the temperature distribution and the corresponding effect on materials and low-frequency electromagnetic fields. This integrated thermal simulation provides further insights, ultimately resulting in reduced risk for demagnetization and performance drop.

# Deliver high-fidelity simulations with advanced material models

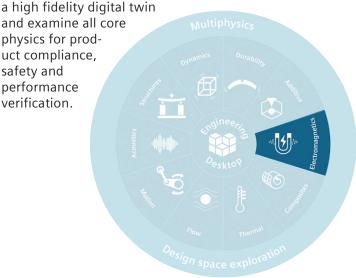
The Simcenter 3D electromagnetics solution uses advanced algorithms to enhance readily available material data so simulation results strongly correlate with test data and expected performance. These capabilities include modeling manufacturing processes,

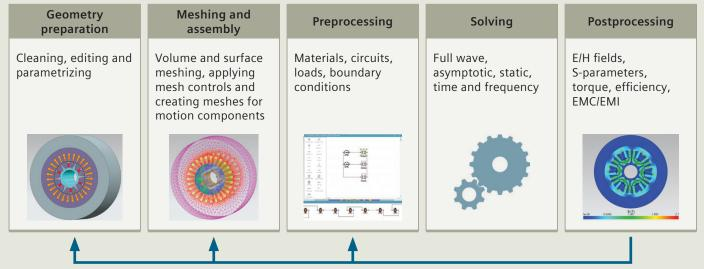
temperature dependencies and magnetization imprints. Smart or engineered materials, which have uncommon electromagnetic properties, are modeled with high fidelity.

# Providing a platform for multidiscipline simulation

The Simcenter 3D EM solution is part of a larger, integrated multidiscipline simulation environment with centralized pre- and postprocessing for all Simcenter 3D solutions. This integrated environment helps you to achieve faster CAE processes and streamline multidiscipline simulations that integrate electromagnetics and other disciplines like NVH and CFD in order to generate

and examine all core physics for product compliance, safety and performance verification.





# **Industry applications**

Electromagnetics heavily impacts the safety, performance and reliability of a product, so having a digital twin that can faithfully predict the multiple characteristics of this phenomena is critical for design success.

# Automotive and transportation

Simcenter 3D for EM provides the tools for designing electric vehicles (EVs) and hybrid electric vehicle (HEV) powertrains and electromechanical components (pumps, actuators), and verifying electromagnetic emissions (both radiated and conducted) to meet regulations and develop antennas and communication devices for vehicle to vehicle or infrastructure (V2x) connectivity.

# Aerospace and defense

Simcenter 3D can tackle the complex large-scale simulations of high-intensity radiated fields and lightning on the fuselage. Also, EMC requirements for avionics can be addressed for the most complex systems. New electric propulsion can be designed with high-end electromagnetic motion solvers.

### Marine

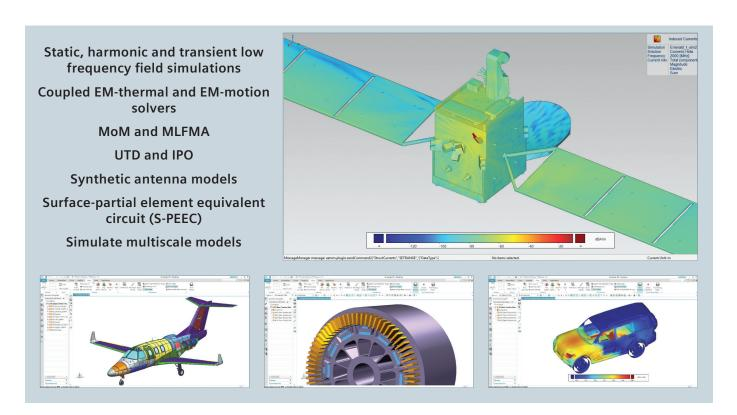
Simcenter 3D can provide insight into antenna placement and minimization of radar signature also for aeronautical applications. The performance of propulsion motors, energy storage systems and rails can also be predicted.

# Industrial machinery

Simcenter 3D provides the necessary features to evaluate the performance and durability of the electromechanical components used in heavy vehicles, inspection and extraction equipment.

# Consumer goods

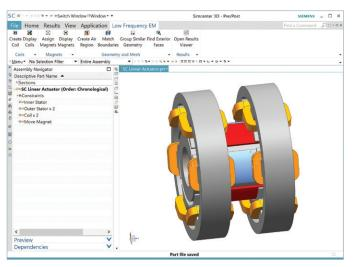
Simcenter 3D can be used to verify EMC/EMI requirements and hence guarantee proper function of the electronics in all environments. Further, it is used to evaluate the performance of communication systems based on antenna types and provide insight into electromechanical components (motors, pumps, fans) used in home appliances, including wireless charging.



# Simcenter 3D Low Frequency EM

Simcenter 3D Low Frequency EM software allows you to create and edit Simcenter MAGNET models. Using the Simcenter 3D graphical interface, you can import or build 3D electromechanical models in native NX CAD, use and define sophisticated magnetic materials and define properties, boundary conditions and loads, including loads using an integrated 1D circuit modeling tool.

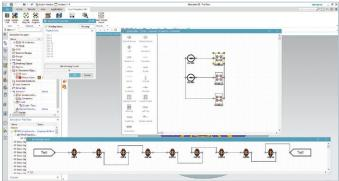
Once solved, the product also allows you to do sophisticated postprocessing of the results.



### Module benefits

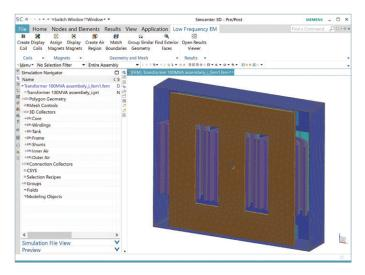
- Associativity between electromagnetic performance and the fully parametrized CAD model
- Highly efficient way of defining complex electromechanical devices
- Integrated world-class material database
- Supports multidiscipline scenarios from the integrated environment

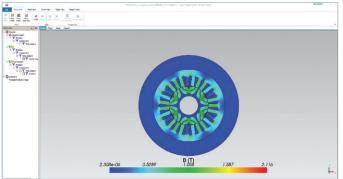
- From 2D to full 3D detailed analysis
- Includes static, harmonic and transient solvers, including motion for any number of components
- Material models for low-frequency EM materials (advanced models such as hysteresis, de-magnetization)
- Integrated thermal analysis



# Simcenter MAGNET solver

The Simcenter MAGNET solver is based on low-frequency electromagnetic solving technology, which is built on several decades of expertise, incorporating a wide range of capabilities and technologies for maximum performance for each application. The solver includes static, harmonic, transient solver capabilities including motion. It is designed for motor engineers and electromagnetic engineers who want to improve design and achieve maximal performance and efficiency in their electromechanical systems.





### Module benefits

- Achieve great accuracy due to outstanding capabilities
- Fast solvers, adapted and optimized for applications
- Benefit from an extensive electromagnetic materials library

- From 2D axisymmetric and 2D translational to full 3D models
- · From static to harmonic and full transient
- From single component to any number of components with motion
- Sophisticated loss models including iron loss, hysteresis
- · Circuit editor for co-simulation

# Simcenter MAGNET Thermal solver

The thermal and electromagnetic modules of Simcenter MAGNET can be used to simulate steady-state and transient temperature distribution, considering losses in the windings as well as the core, including the eddy current and hysteresis losses.

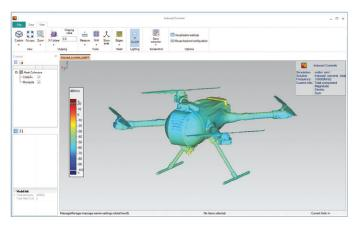
## Module benefits

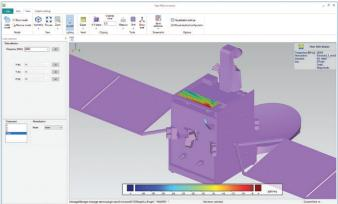
- Increase efficiency of electromechanical devices by considering the thermal aspects
- Assess risk of demagnetization of permanent magnets and increase robustness
- Run your models in different operating conditions and easily assess effect of thermal behavior on device performance (torque, efficiency, demagnetization)

- Coupled thermal-electromagnetics co-simulation
- Steady state
- Transient

# Simcenter 3D High Frequency EM

Simcenter 3D High Frequency EM software allows you to create, edit and postprocess high-frequency electromagnetic analyses from the Simcenter 3D graphical interface. The user can define complex materials, element properties, boundary conditions and excitations, including highly performant equivalent antenna models, all while keeping associativity to CAD.





### Module benefits

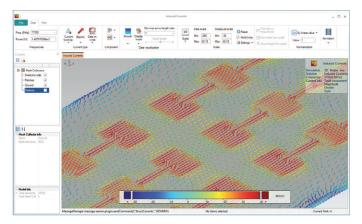
- Enable end-to-end efficient process using associativity between the electromagnetic performance and the CAD model
- Facilitate straightforward handling of large, systemlevel models such as full aircraft, satellites, ships and cars
- Address a wide frequency spectrum with a range of dedicated solvers
- Leverage existing knowledge built on 30 years of expertise in the high-frequency electromagnetics domain

- Simcenter 3D environment for high-frequency EM
- Setting up for a range of dedicated solvers: uniform theory of diffraction (UTD), 3D and 2.5D (for devices and antennas based on multilayered PCB technology) accelerated multilevel fast multipole algorithm (MLFMA, DDM...) MoM-based solvers
- Material models for high-frequency electromagnetics
- Postprocessing of analysis: EM fields, SYZ parameters, coupling, far-field and near-field results, magnetic and electric currents, antenna pattern
- CAD based and equivalent models of antenna (antenna modeling starting from incomplete data)

# Simcenter High Frequency EM solver

The Simcenter High Frequency EM solver embeds full-wave solvers based on integral methods (MoM and FMLFMA) for solving Maxwell's electromagnetic equations. In addition, asymptotic methods are available based on the UTD and IPO. A variety of solvers are incorporated to efficiently solve for 2.5D as well as for full 3D field problems. Solver acceleration options (Multi-boundary conditions MoM-based algorithms, accelerated through MLFMA, DDM and other fast algorithms) are embedded to speed up computation times for large systems.

# The state of County Cou



### Module benefits

- Availability of a wide range of solvers allows you to select the most appropriate one for the job
- Ultra-large-scale problems (large electric size) can be handled
- Run models with different length scales (small antennas integrated in large systems can be handled efficiently)
- Solver accelerators provide extra speed

- Full wave: MoM, MLFMA and S-PEEC
- Asymptotic: UTD and IPO
- Variety of sources: plane wave, dipole, port excitation, directivity pattern
- Synthetic (equivalent) antenna models
- Multilayer substrates

# Capabilities chart

General capabilities	Specific capabilities	Simcenter 3D Low Frequency EM	Simcenter MAGNET solver	Simcenter MAGNET Thermal solver			
Low-frequency electromagnetics							
Meshing	Automatic airgap remeshing with motion		•				
dition	Coils definition (body, face)	•					
	Periodic	•					
	Flux tangential	•					
	Field normal	•					
	Thin plate	•					
con	Perfect electric insulator	•					
Boundary condition	Surface impedance (linear and nonlinear model)	•					
Bou	Coil excitation (current and voltage driven)	•					
	Circuit (strongly coupled)	•					
	Motion components (velocity and load driven, multiple degrees-of-freedom)	•					
	Magnet orientation	•					
ials	Material library for low-frequency EM (extensive set of materials)	•					
Materials	Models for low-frequency EM materials (advanced models: hysteresis, demagnetization)	•					
	2D axisymmetric		•				
	2D translational		•				
10	3D		•				
tion	Electromagnetic		•				
d solut	Coupled thermal - electromagnetic (steady state or transient thermal)			•			
lysis and solutions	Coupled thermal - electric field (steady state or transient thermal)			•			
Analy	Static		•				
	Transient		•				
	Transient with motion		•				
	Time harmonic		•				
Post-processing	Field results (B-field, E-field, temperature, etc.)	•					
	Quantities (voltage, current, energy, loss, force, torque, flux-linkage, temperature, heat flow, etc.)	•					
	Motion (magnetic force/torque, load force/torque, position, speed, acceleration, etc.)	•					

General capabilities	Specific capabilities	Simcenter 3D High Frequency EM	Simcenter High Frequency EM solver				
High-frequency electromagnetics							
	Electric field integral equation (EFIE)	•					
Boundary condition	Magnetic field integral equation (MFIE)	•					
	Combined field integral equation (CFIE)	•					
	Poggio-Miller-Chang-Harrington-Wu-Tsai (PMCHWT)	•					
	Impedance boundary conditions (IBC) of first and high order	•					
	Network IBC (NIBC) of first and high order	•					
	Thin sheet of first and high order	•					
	Mixed-potential integral equation (MPIE)	•					
	Port excitation (delta-gap)	•					
_	Magnetic and electric dipoles	•					
atio	Plane wave	•					
Excitation	Synthetic antenna models	•					
	SWE (spherical wave expansion)	•					
	3D pattern	•					
sls	Models for high-frequency EM materials	•					
Materials	PEC, lossy metallic surface, dispersive materials, RAM, bulk dielectrics structure, composite lami- nate stack up, characterized by measurements	•					
	2.5D frequency domain MoM		•				
	3D frequency domain MoM		•				
	Surface-partial element equivalent circuit (S-PEEC)		•				
ion	Asymptotic ray based UTD		•				
Soluti	Asymptotic current-based (iterative physical optics)		•				
	Inter-antenna coupling		•				
	Fast antenna modeling tools		•				
	Reverse sourcing tools		•				
Acceleration methods	Sparse matrix-adaptive integral method (SM-AIM)		•				
	Multi-resolution - multilevel fast multiple algorithm (MLFMA)		•				
	Fast near-/far-field computation		•				
	Adaptive cross approximation (ACA)		٠				
	Fast far-field approximation (FaFFA)		•				
	Hardware: multi graphics processing unit (GPU)		•				



General capabilities	Specific capabilities  High-frequency electromagnetics (continued)	Simcenter 3D High Frequency EM	Simcenter High Frequency EM solver
Postprocessing	Port parameters (SYZ , etc.)	•	
	Inter-antenna coupling	•	
	Port impedances	•	
	Induced currents	•	
	Far-field	•	
	Near-field	•	

Note: Simcenter 3D Engineering Desktop is a minimum prerequisite for all Simcenter 3D products. Other dependency or prerequisites may apply for individual products.

Siemens Digital Industries Software www.sw.siemens.com

Americas +1 314 264 8499 Europe +44 (0) 1276 413200 Asia-Pacific +852 2230 3333

© 2019 Siemens. A list of relevant Siemens trademarks can be found  $\underline{\text{here.}}$  Other trademarks belong to their respective owners.